

2022 Interim Results Presentation



Financial Planning | Investments | Insurance | Health | Retirement | Wealth

- Contents
- 1. Overview and strategy Paul Hanratty
- 2. Financial results Abigail Mukhuba
- 3. Business performance Abigail Mukhuba
- 4. Priorities and outlook Paul Hanratty
- 5. Additional information





Overview Paul Hanratty

Key messages





- Strong operating performance:
 >20% improvement in life
 insurance, investment
 management and credit
 operations profits
- Challenging operating environment:
 - Surge in inflation eroding disposable income
 - Higher short and long-term interest rates, widening credit spreads
- Disappointing general insurance result on the back of the biggest natural catastrophe in Santam's history (KZN floods), further impacted by:
 - Rising claims from Eskom loadshedding impacts,
 - Steeply rising claims costs due to a combination of inflationary surge and heightened crime
 - Lower investment return on insurance funds



Consistent Strategy

- Continued strategic progress
- Absa asset management, Alexforbes LISP and EB admin transactions received competition authority support
- Creates enhanced scale, simplifies operations and gives Sanlam leading positions
- Alexforbes life insurance business performed strongly post-closing
- MTN InsurTech JV progressing through regulatory approvals: over 4 million active policies
- Shriram credit merger approved by their shareholders
- Allianz JV regulatory approval process well underway



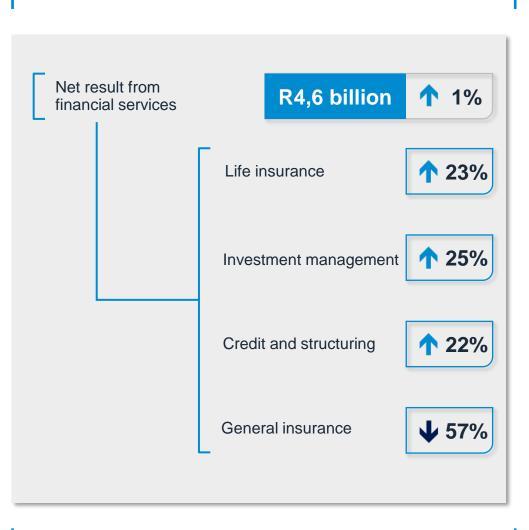
New macroenvironment

- New macro-environment: higher inflation and interest rates
- Sales and net client inflows steady despite pressure on consumers
- Medium-term likelihood that consumers will restore real levels of cover
- Strong exposure of Group to real assets:
 - Fixed interest exposure limited to covering fixed liabilities
- COVID-19 mortality under control
- Weakening persistency in entrylevel market



- Diversification and balance sheet strength has provided resilience throughout difficult macro-environment and market volatility
- Discretionary capital levels, low leverage and strong solvency position provide strategic flexibility

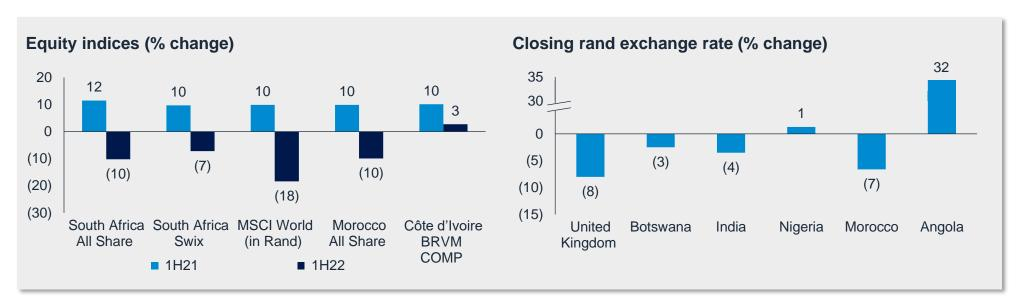
Key performance indicators

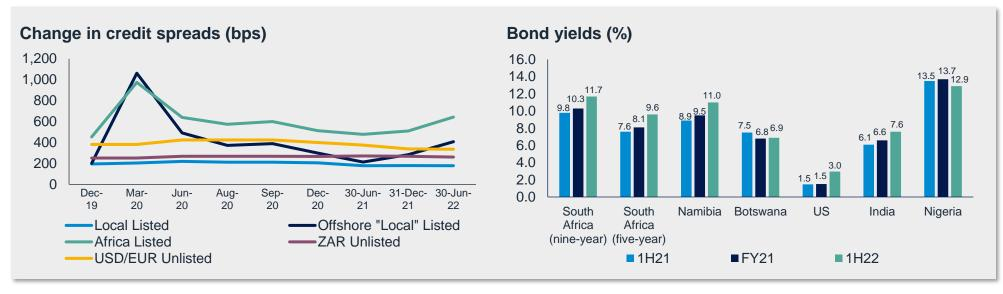


R4,4 billion	↓ 7%
R37,1 billion	ψ 2%
R33,2 billion	4 1%
R1,3 billion	ψ 2%
2,89%	↑ 7bps
6,8%	
5 928 cents	
	R37,1 billion R33,2 billion R1,3 billion 2,89%



Operating environment – key market indicators







EXCHANGE RATES

-1,1%

Net result from financial services

-1,2% RoGEV

ECONOMIC BASIS

-4,1%

RoGEV

-15% VNB

INVESTMENT RETURN -R5.7bn

GEV investment variances

-1,5%

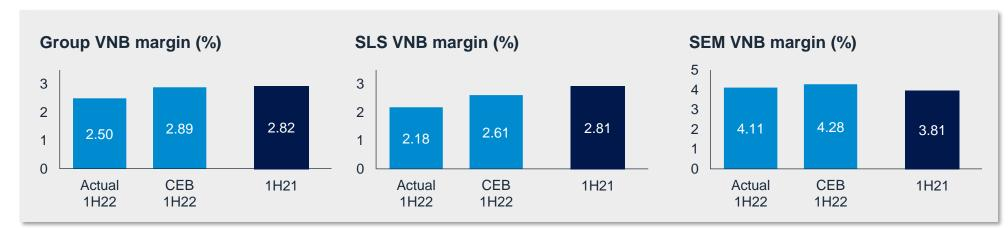
Return on SPA GI insurance funds

-R200m

impact in SanFin

Impact of market volatility

- Net VNB: 17% lower at actual rates (2% lower on constant economic basis (CEB))
- Group VNB margin higher than 1H21 on CEB



Actual RoGEV (%)





What we set out to achieve – Strategy at a glance



Our vision

To become the most admired financial services group in Africa

Our Strategy



Becoming an African champion



Building a fortress position in South Africa



Accelerating growth outside of South Africa



Strengthening our position where we operate outside of Africa

Enabled by

- Data and digital transformation
- Continuous development of our culture
- Innovation
- Partnerships



HOW WE ARE EMBEDDING STRATEGY IN OUR BUSINESS

- Integration expand product offering and improve cross-sell
- Digitalisation improve client and intermediary experience and efficiency
- Empowerment contribute to inclusive economic participation and support Fortress SA strategy
- Culture survey readying our people and culture to operate differently ensures we remain a future-fit organisation
- Partnerships exploit growth opportunities and gain access to underpenetrated market segments across the continent and where we operate outside Africa

Building a fortress position in South Africa

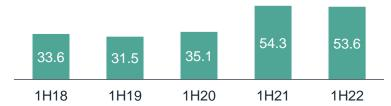


Strong performance

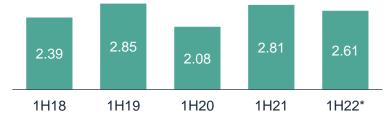
Foundations for growth

Digitalisation

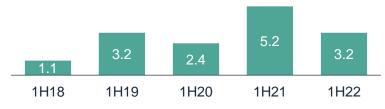




SLS VNB margin (%)



Sanlam Investments NCCF[^] as % of AUM



- Proposed Alexander Forbes and Absa transactions simplify and scale our business
- Places our Group Risk and LISP operations in leading positions
- Empowerment, scale, diversity of asset classes and strong distribution model position our asset management business competitively

- WealthBonus grew to over 450k members, unique competitive positioning supports persistency
- Advice Partner intuitive digital advice process where client participates with adviser
- Sanlam Credit Solutions has more than 350k registered members and growing fast, enabling cross-sell
- Growing digital businesses and tech partnerships

















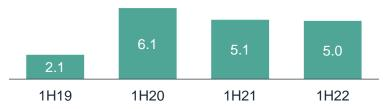
Becoming an African champion



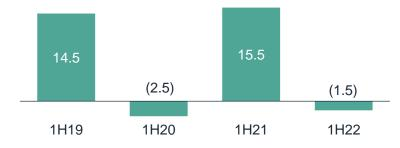
Strong performance

SEM net VNB (R million) and margin (%) 3,45% 2,60% 176 133 1H19 1H20 1H21 1H22*

SPA GI underwriting margin (%)



SPA GI investment return on insurance funds (%)



Foundations for growth

- Allianz JV progressing through regulatory approval processes – synergies, A rating, global best practice
- MTN InsurTech JV increases scale and reach – key driver of improving financial inclusion
- Unrivalled footprint and offering across
 Africa over 30 countries
- Successful rebranding of Saham to Sanlam in Morocco and Ghana







Key focus areas

- Improve performance in Health and East Africa operations
- Digital initiatives across Pan-Africa
- Maintaining financial controls, focus on high-quality business, cross-sell life insurance
- Reduce property exposure in Morocco as opportunities arise

10

Strengthening operations outside of Africa


- India remains attractive long-term investment
 - Restructure of Shriram simplifies the business
 - Merger of Indian credit businesses will create synergies going forward
 - 10% sale of Shriram General Insurance (SGI) to KKR proceeds used to increase stake in credit businesses
 - KKR sale at valuation well over SGI value in Sanlam GEV reflects prudence of Sanlam valuations
- Partial exit from UK released significant discretionary capital
 - Reallocation of capital to high-growth markets and entities
 - International asset manager remaining to support Africa operations



Disciplined capital allocation in support of strategy



Discretionary capital (R billion)



- Group remains focused on disciplined capital allocation
- Most of the strategic activity to date has been capital neutral, strengthening our business without significant outlay of capital
- Discretionary capital allows sufficient flexibility for strategy execution

Purpose, Sustainability and Governance





(TCFD)

\$648 million

Environment

Launched inaugural Climate

Change Resilience Report

Formal close of the

Infraworks Waterfund at

Working with South African

municipalities to mitigate

impacts of climate change



Social



- Sanlam Legacy Funds continue to support job creation
- Sanlam Foundation driving financial education and social upliftment in partnership with Ubuntu-Botho, with activities being extended across African operations
- Financial inclusion takes a leap forward through the MTN JV
- Satrix Access Range enabling financial inclusion with no minimum investment amounts
- Sanlam Gauge



Governance



Awards

- Board contains a broad range of skills and experience in all aspects appropriate to Sanlam given its growth strategy and diverse footprint
- Ubuntu-Botho, as anchor empowerment shareholder, has the right to appoint three directors to Sanlam's Board
- Board is majority independent, has 33% female representation and majority black representation

- Sanlam certified as a Top Empowered Company by Impumelelo Top **Empowerment**
- Sanlam certified as one of the top employers in South Africa
- Satrix won the Morningstar Best Fund House 2022. Larger Fund Range award, for the second year in a row
- Satrix won nine awards at the 2022 South African Listed Tracker awards (SALTA)

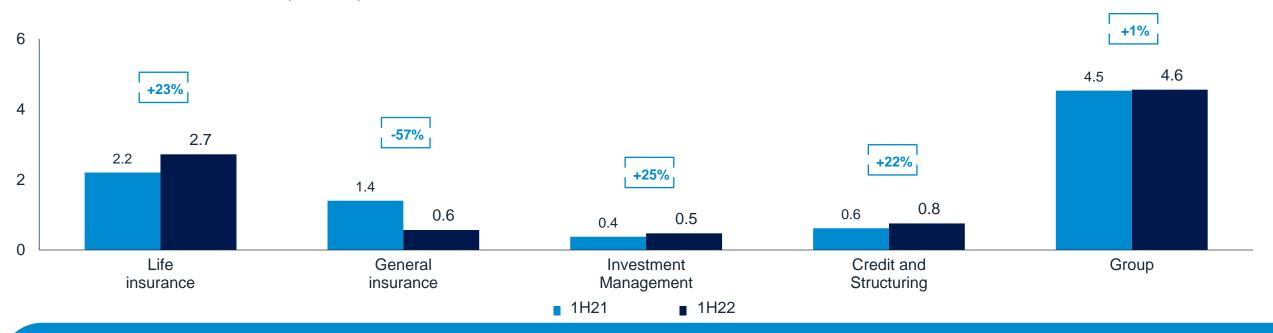


Financial results Abigail Mukhuba

Net result from financial services



Net result from financial services (R billion)



- Strong earnings growth across business lines with exception of general insurance
- Life insurance benefited from normalised mortality claims compared to mortality losses in 2021
- Weather related losses (including KwaZulu-Natal floods), claims inflation and lower investment returns on insurance funds negatively impacted general insurance

Net operational earnings

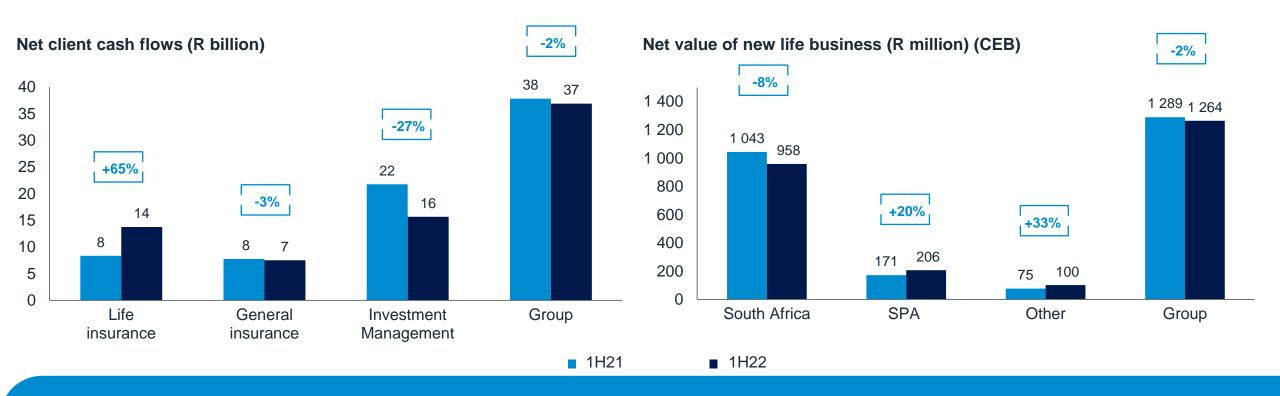
R million	1H22	1H21	% change
Net result from financial services	4 557	4 529	1
Net investment return	14	247	(94)
Project expenses	(218)	(97)	(>100)
Net operational earnings	4 353	4 679	(7)

- Capital in South Africa life insurance operations invested in hedged equity, mitigated impact of equity market declines
- SEM, SIG and Santam impacted by market volatility
- Project expenses higher from execution of the Group's strategy, including M&A activity



New business volumes



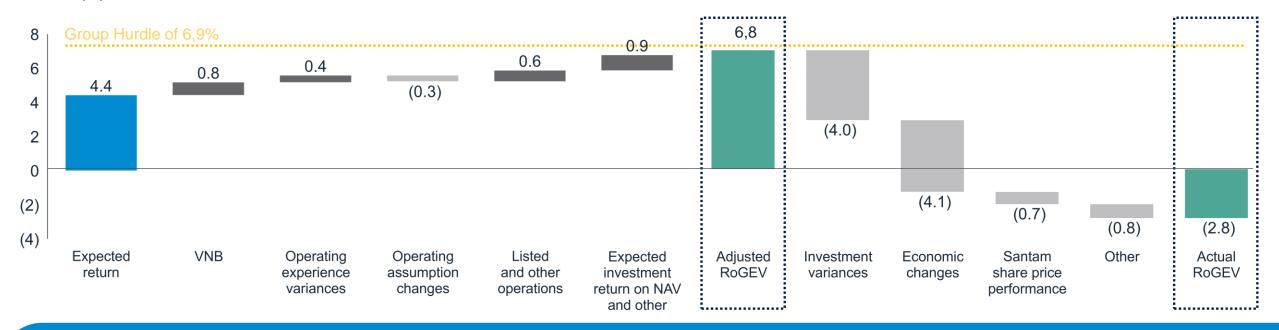


- Life insurance net inflows benefit from lower mortality claims
- Investment management net client cash flows declined from unusually strong growth in 2021; still higher than 2019 levels
- Value of new life business impacted by lower single premium volumes and product mix changes

Return on Group Equity Value



RoGEV (%)



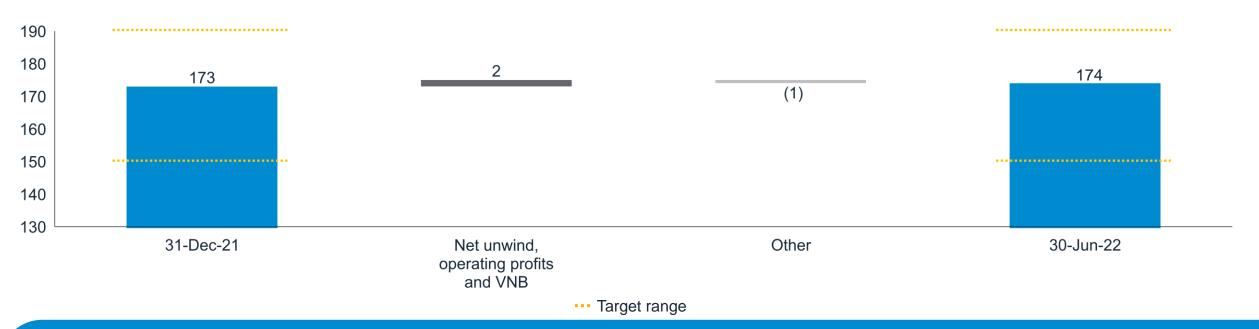
Adjusted RoGEV slightly below hurdle rate

- Weaker contribution from new business due to lower single premium volumes and product mix changes, weakening in persistency
- Negative operating assumption changes from strengthening long-duration persistency in Retail Affluent and allowance for short-term impacts of weaker economic environment in non-covered
- Santam's weaker operating performance resulted in a return on capital that underperformed its hurdle rate
- Underperformance in actual RoGEV driven by investment markets lower equity markets and higher long-term interest rates

Solvency position



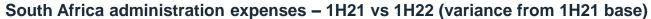
Sanlam Group SCR cover ratio change (%)

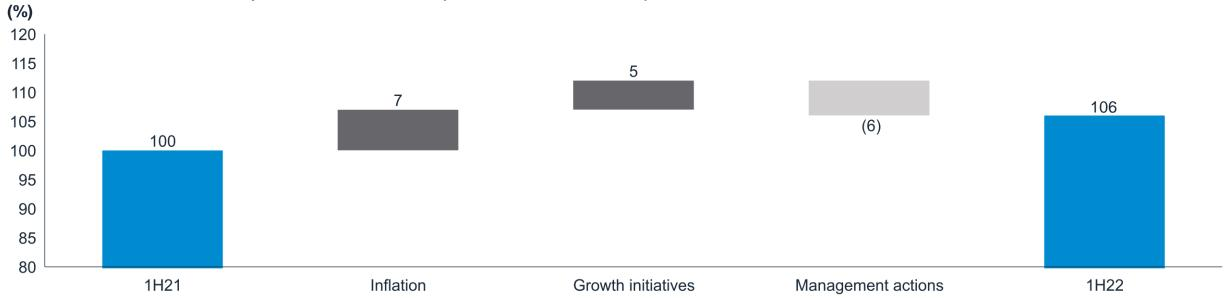


- Solvency ratios remain well within target ranges
- Group solvency cover ratio increased slightly from 31 December 2021

Management response to cost pressures







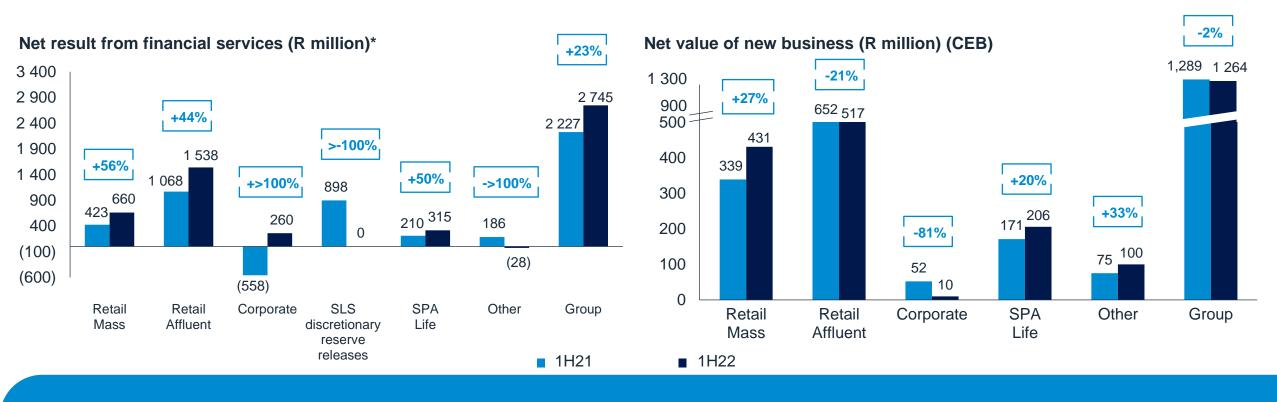
- South Africa 70% of Group cost base
- 65% of this cost base is people, 15% in technology and 20% in other
- Target to remain below inflation for full year while continuing to invest in growth initiatives, such as digitalisation and partnerships



Business performance Abigail Mukhuba

Life insurance NRFFS and VNB



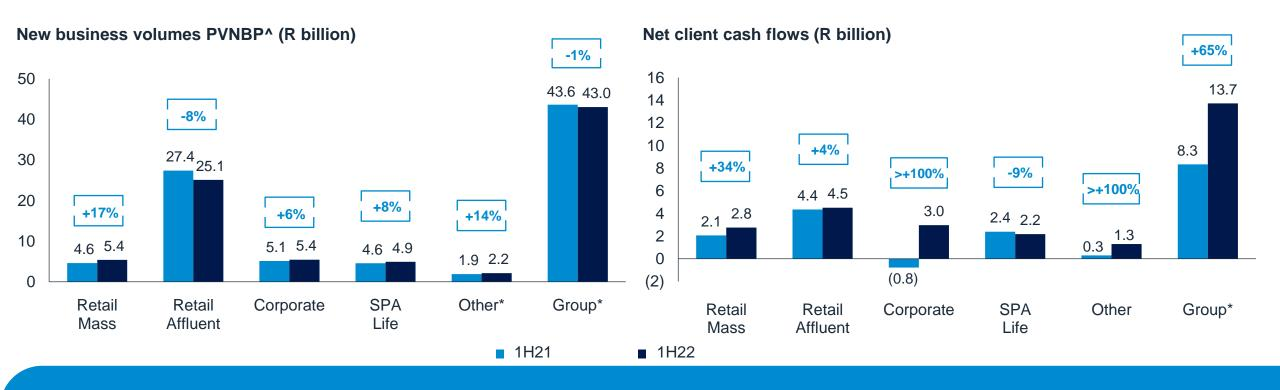


- SLS and SPA benefited from normalised mortality claims
- No discretionary reserve releases in 1H22
- SIG negatively impacted by the widening of credit spreads in SanFin
- VNB impacted by lower life annuity and risk sales in Retail Affluent, and lower group risk sales in Corporate
- Improved VNB in SEM operations due to higher life new business sales

*constant currency 22

Life insurance new business volumes and net client cash flows



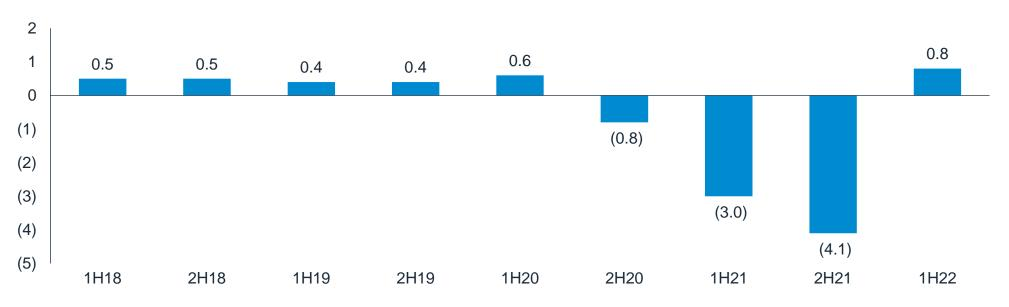


- Retail Mass: strong growth in Individual Life and Capitec Bank sales
- Retail Affluent: risk sales down, higher recurring savings sales, lower Glacier single premiums
- SPA Life: good volume growth, Botswana only detractor

- SLS benefited from lower mortality claim payments
- Relatively weaker inflows at Retail Affluent due to lower life annuity and international single premium sales
- Weaker inflows in SPA Life due to increased surrenders in Namibia

Life insurance GEV risk experience variances

As % of opening covered GEV

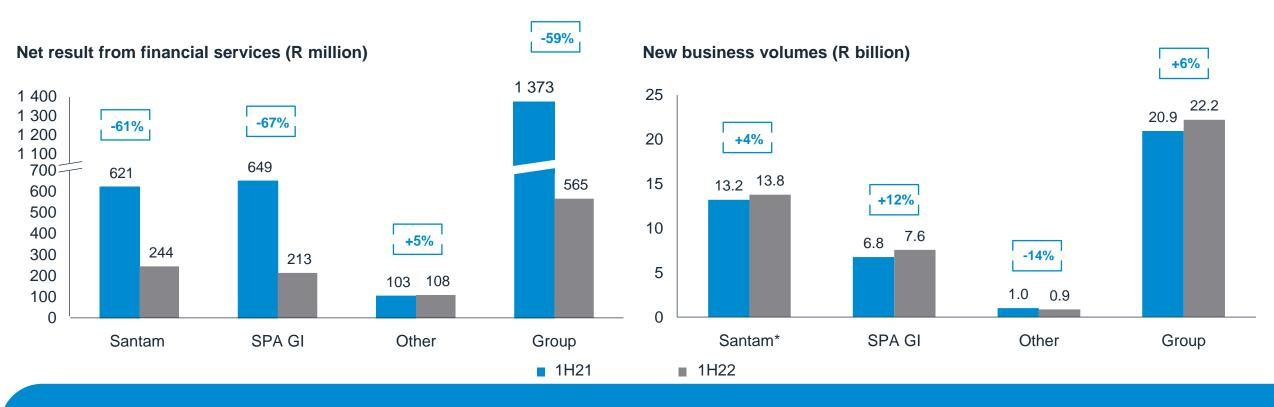


- Risk experience has normalised
- The Group is rebuilding reserves released in 2020 and 2021, at year-end we will review policy on holding reserves for future contingencies, such as pandemics mortality



General insurance NRFFS and new business volumes



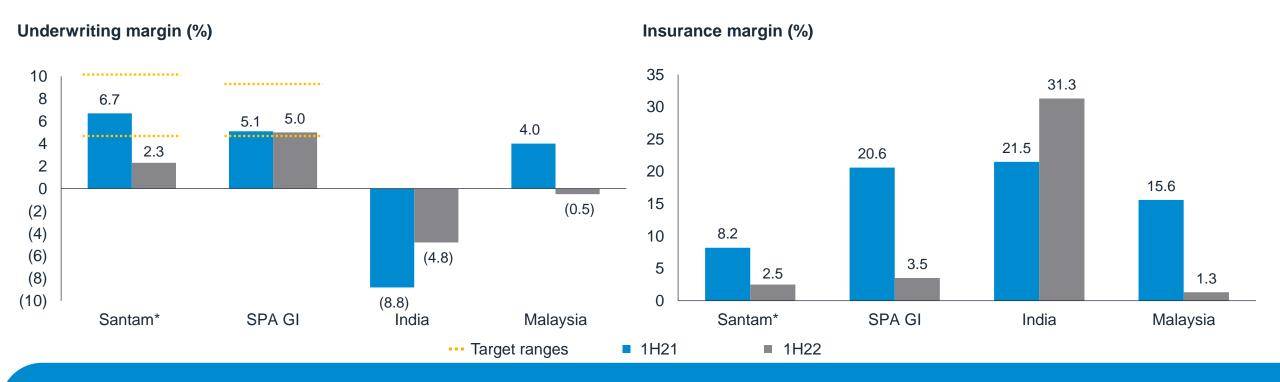


- Santam experienced adverse weather impacts, higher claims and claims costs, coupled with negative investment return on insurance funds; partly offset by release of CBI provision
- SPA GI impacted by negative investment return on insurance funds and higher motor and health claims
- India benefited from improved claims experience and investment return on insurance funds

- Santam conventional business benefited from good growth in the Specialist businesses and Santam Re
- SPA GI higher volumes in Morocco and Nigeria, partly offset by weaker health sales, where the focus is on quality of business written
- India (SGI) book still impacted by low prescribed premium increases and low volumes through Shriram channels

General insurance underwriting and insurance margins

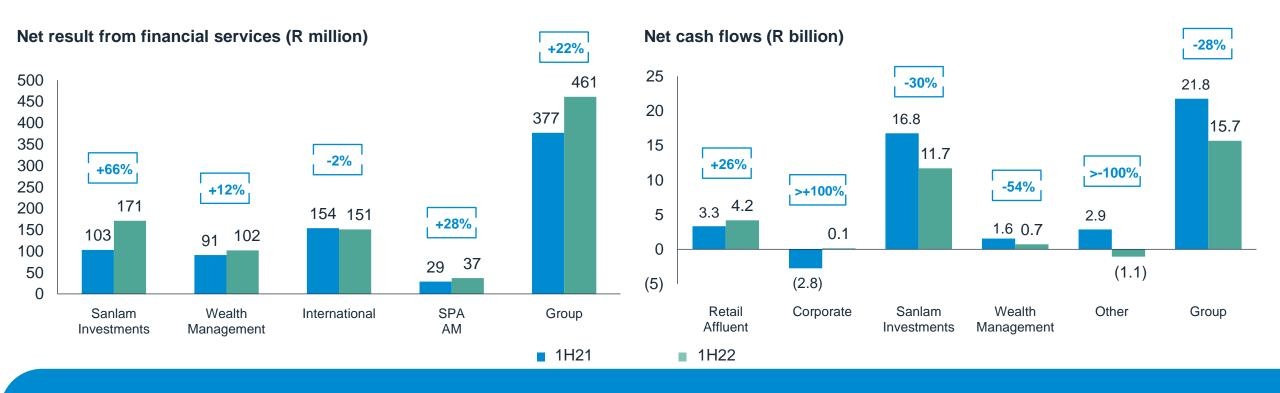




- Santam affected by weaker underwriting result and market volatility impact on investment return on insurance funds
- SPA GI impacted by higher health claims and weaker performance in East Africa; insurance margin impacted negatively by lower equity markets in Morocco
- India underwriting margin positively impacted by lower claims and improved investment returns on insurance funds
- Malaysia impacted by weaker claims ratio on motor business and lower investment return on insurance funds

Investment management NRFFS and net client cash flows





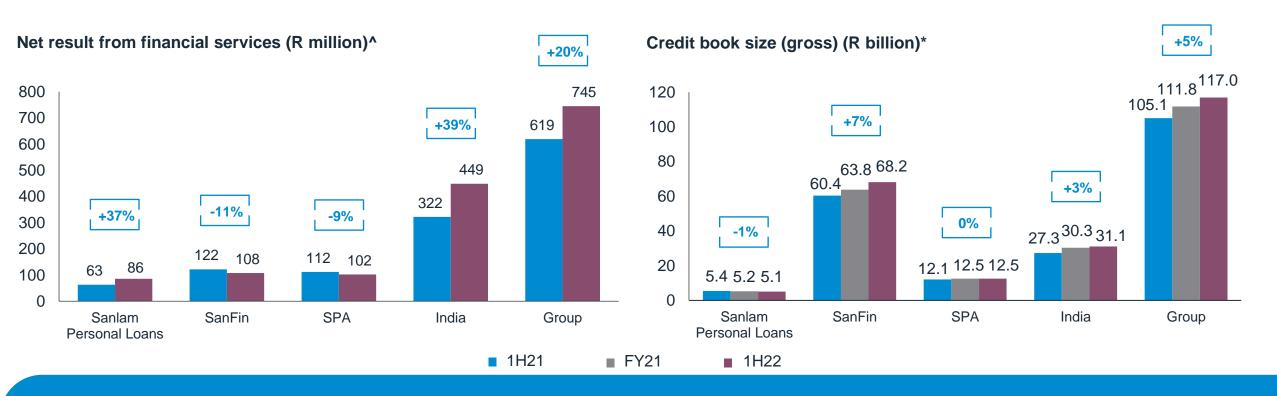
- Sanlam Investments benefited from higher asset-based revenue as well as performance and fund establishment fees
- Wealth Management recorded higher brokerage income
- SPA gained from higher AUM due to strong recent net inflows and International impacted by declines in equity markets

- Retail Affluent benefited from strong flows into Glacier LISP
- Corporate had lower terminations of investment business
- Sanlam Investments recorded lower net inflows in Satrix and Sanlam Multi-Manager, partly offset by strong performance in Alternatives

constant currency 27

Credit and structuring





- Sanlam Personal Loans benefited from lower bad debts
- SanFin declined due to lower earnings from structuring business off high 2021 base
- SPA impacted by weaker performance from Letshego due to lower net interest income and higher bad debt charges
- India benefited from improved book growth, stable NIM and good levels of collection



Priorities and outlook Paul Hanratty

Priorities





- Focus on doing the basics well to maintain competitive advantage in each product line and market segment
- Continued focus on improving customer experience and outcomes particularly through digitalisation
- Disciplined expenditure
- Sustainability and governance fully embedded in all operations



Strategic

- Fully integrate acquisitions
- Approval processes for Allianz JV and MTN partnership
- Continue investment in digital business models
- Continue to strengthen the Group in line with stated strategy as opportunities arise



People

- Continually enhance our culture with particular emphasis on growing our talent and improving innovation
- Improving productivity through technology and flexibility complementing a return to office

Outlook



Life and GI

- Rebuild contingency buffers as far as possible
- Monitor pricing, underwriting and reserving as pandemic recedes
- Second half 2022
 underwriting profits at
 Santam are critical to
 bounce back from
 catastrophic flood impacts

Markets

- Earnings sensitive to global market levels and potential recovery
- Movement in credit spreads will also impact earnings
- Further rises in long-term interest rates may negatively impact VNB and GEV

Positioning for new macro

- Sales growth and persistency under pressure in short term
- Medium-term sales growth outlook positive with rising inflation
- Predominance of real assets on balance sheet places Group in a strong position

Strategic flexibility

- Strong solvency and balance sheet
- High discretionary capital levels
- Low leverage



Additional information

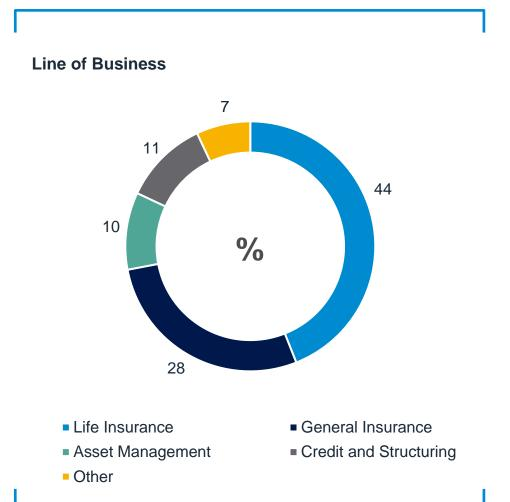
Adjusted RoGEV

	RoGEV	Adjusted ROGEV	Adjusted RoGEV (annualised)
Sanlam Life and Savings	0,1%	7,2%	14,9%
Covered	0,4%	7,2%	14,9%
Non-covered	(3,1%)	7,3%	15,1%
Sanlam Emerging Markets	(4,4%)	8,4%	17,5%
Covered	0,3%	7,4%	15,3%
Non-covered	(5,7%)	8,7%	18,2%
- Saham	(11,1%)	6,7%	13,8%
- Shriram	3,3%	12,2%	25,9%
- Other	(10,9%)	6,3%	13,0%
Sanlam Investment Group	(9,1%)	7,8%	16,2%
Covered	(7,0%)	(0,9%)	(1,8%)
Non-covered	(9,4%)	9,2%	19,2%
Santam	(0,5%)	5,0%	10,3%
Discretionary and other capital	(4,3%)	(1,1%)	(2,2%)
Group	(2,8%)	6,8%	14,1%

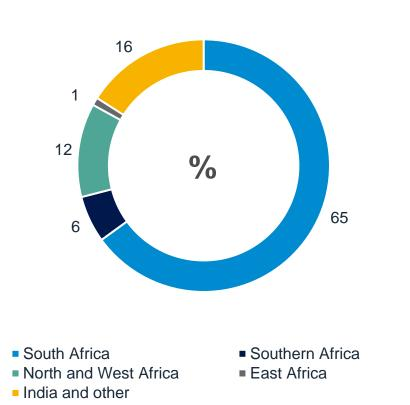
- Bond yield impacts significant on the Pan-African or former Saham operations due to link to the USD risk free rate
- On an adjusted basis all operations performed well



Diversification Group Equity Value



Geography





Disclaimer



In this presentation we make certain statements that are not historical facts and relate to analyses and other information based on forecasts of future results not yet determinable, relating, among others, to new business volumes, investment returns (including exchange rate fluctuations) and actuarial assumptions. These statements may also relate to our future prospects, developments and business strategies. These are forward-looking statements as defined in the United States Private Securities Litigation Reform Act of 1995. Words such as "believe", "anticipate", "intend", "seek", "will", "plan", "could", "may", "endeavour" and "project" and similar expressions are intended to identify such forward-looking statements but are not the exclusive means of identifying such statements. Forward-looking statements involve inherent risks and uncertainties and, if one or more of these risks materialise, or should underlying assumptions prove incorrect, actual results may be very different from those anticipated. Forward-looking statements apply only as of the date on which they are made, and Sanlam does not undertake any obligation to update or revise any of them, whether as a result of new information, future events or otherwise. Any forward-looking information contained in this announcement has not been reviewed and reported on by Sanlam's external auditors.

Contact

Sanlam Client Care Centre: 021 916 5000 or 0860 SANLAM (0860 726 526),

(021) 947-9111 / +27 21 947-9111 (International)

Sanlam Head Office, 2 Strand Road Bellville, South Africa

ir@sanlam.co.za

33"45'09.77\$ 18"38'28.32Ewe are **sanlam.com**