SP2 Namibian World-Wide Flexible

As of 2023/06/30



%

nvestment Manager:	Sanlam Namibia Ltd
Benchmark:	Namibian CPI +6% over rolling 7 years
arget:	(ASISA) WW Multi-Asset Flexible Category
nception Date:	1 April 2015
Risk Profile:	Aggressive to Aggressive
ees:	29bps per annum (excluding underlying Collective Investment Fees)

Mandate Description

In B Ta In R Fe

> This wrap fund aims to provide a high level of capital growth over the long term. Investors in this fund are prepared to tolerate high fluctuations in the value of their investment over the short term. The fund will be diversified across all major asset classes with a strong bias towards equities (maximum of 100%) and can invest in South African and/or foreign markets up to 100% either way. Investors in this fund have an investment horizon of 7 years or longer. The fund is not Regulation 13 compliant.

Quarterly Comment

South Africa's GDP showed signs of recovery in Q1 2023, expanding by 0.4% after a 1.1% contraction in the previous quarter. Eight of the ten industries recorded growth, with manufacturing (+1.5%) and finance, real estate and business services (+0.6%) being the largest positive contributors. The manufacturing sector benefited from a surge in food and beverage production, while finance, real estate, and business services were buoyed by financial intermediation.

South African equity markets slightly advanced in Q2 2023 with the FSTE/JSE All-Share index returning 0.66%. Large caps (+0.95%) performed the best, followed by small caps (+0.51%) and mid-caps (-0.21%). Financials outperformed, returning 5.93%, followed by SA industrials (+3.70%) and industrials (+2.49%), while resources lost 6.09%. The South African listed property sector also advanced by 0.93% for the quarter.

In its ongoing efforts to curb inflation, the SARB raised the repo rate by 50 bps in May 2023. This marked the 10th consecutive interest rate hike since November 2021, bringing the repo rate to 8.25% and the prime lending rate of commercial banks to 11.75%. The SARB emphasized the inflationary risks, including global inflation persistence, expectations of tighter global oil markets, higher domestic electricity tariffs, increases in administrative prices, heightened wage demands, and elevated domestic food inflation due to rising production costs caused by severe load-shedding and potential dry weather conditions during the upcoming planting season. The Rand concluded Q2 2023, depreciating by 5.88% against the Dollar, 9.06% against the Pound, and 6.58% against the Euro.

In Q2 2023, SA bonds experienced a decline in value. The ALBI returned -1.53% during this period. Most of the losses occurred in the longer end of the yield curve, with the 12+ year segment declining by 2.59%. The 7-12-year segment also experienced a loss of 1.48%. In contrast, the 3-7-year segment declined by 0.33%, while the 1-3 year segment gained 0.48% over the quarter. STeFI Cash gained 1.92% in O2 2023. However, inflation-linked bonds declined 0.84% during the same period.

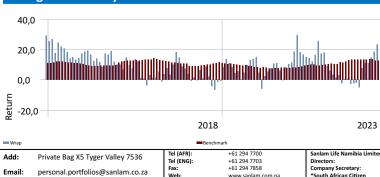
In Q2 2023, global equity markets experienced growth as the excitement surrounding Artificial Intelligence (AI) bolstered technology stocks, particularly in the United States. While major central banks increased interest rates during this period, the US Fed opted to maintain its rates in June. In terms of investment styles, Growth performed better than Value over the quarter. When it comes to regional performance, developed equity markets outperformed emerging markets. The MSCI World index recorded a return of 13.75% (in ZAR), while the MSCI Emerging Markets index yielded a return of 7.43% (in ZAR). Furthermore, global bonds delivered a gain of 4.85% (in ZAR) during Q2 2023.

The reported wrap fund performance is based on the actual performance of the underlying unit trusts. The inception date of the wrap fund is 1 April 2015 with past performance based on back-testing

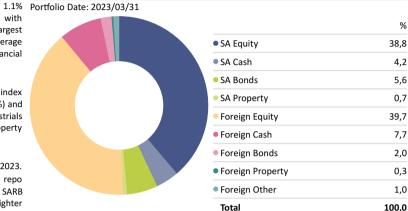
Performance Summary

As of Date: 2023/06/30									
	1M	3M	6M	1Y	ЗY	5Y	Since Inc.		
Wrap	0,63	6,76	14,93	23,21	11,45	9,30	10,87		
Benchmark Target	0,72 0,30	2,66 6,63	5,91 14,12	12,76 20,59	11,30 9,26	10,28 8,42	10,68 9,76		

Rolling Returns - 1 year



Asset Allocation



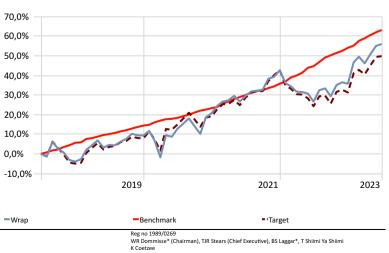
Manager Allocation

Portfolio Date: 2023/06/30

	%
Bateleur Flexible Prescient A2	17,78
Truffle SCI Flexible C	17,66
Satrix MSCI World ETF	15,04
Nedgroup Inv Bravata Ww Flex C	9,94
Nedgroup Inv Global Flexible FF B2	9,93
Foord Flexible FoF B2	9,91
Ninety One Global Franchise FF I	9,90
Coronation Global Optimum Gr[ZAR] FF P	9,84

Cumulative Investment Growth

Time Period: 2018/07/01 to 2023/06/30



*The information contained in this document has been recorded and arrived at by Glacier Financial Solutions (Pty) Ltd in good faith and from sources believed to be reliable, but no representation or warranty, expressed or implied, is made as to its accuracy, completeness or correctness. The information is provided for information purposes only and to assist the financial intermediary to submit an investment proposal to the client and should not be construed as the rendering of investment advice to clients. Glacier Financial Solutions (Pty) Ltd accordingly accepts no liability whatsoever for any direct, indirect or consequential loss arising from the use or reliance, in any manner, of the information provided in this docum

Source: Morningstar Direct